

Classroom Standards Performance Report

This report combines common standards from several exams to give an overall average of the standards.

Useful for: District level personnel, administrators, and teachers

There are three data **requirements** to make this report work:

1. The exam must be aligned to standards.
2. The exam must have been exported to an assessment.
3. The Auto Export feature must have been enabled.

***If one or all of the requirements are not enabled, the report option will not show in the Exam Reports area.**

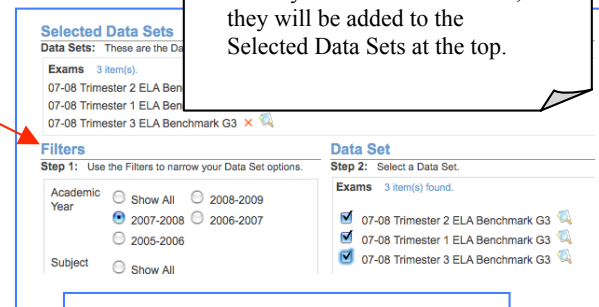
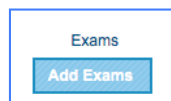
GETTING STARTED

1. Click the **Exams** tab.
2. Find one exam to include in your report and click on the title.
3. Click on **Classroom Standards Performance Report – BETA** (If the report is not listed, then one or all of the requirements are not enabled – see list above).
4. Administrators: select a classroom. Teachers: Your name will populate in the Exam Summary section.



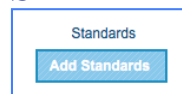
STEP 1: ADDING EXAMS

1. Click **Add Exams**.
2. Use the filters on the left to find the exams to add to the report.
3. Use the checkboxes to select.
4. Click **Save Changes** at the right.



STEP 2: ADDING STANDARDS

1. Click **Add Standards**.
2. The system defaults to the common standards from all of the Exams selected. If you want to add additional standards to the report, click on those standards.
3. Click **Save Changes**.



Standard	Grades	Number of Questions
<input checked="" type="checkbox"/> C.1.1	(3)	30
<input type="checkbox"/> C.1.2	(3)	1
<input type="checkbox"/> C.1.3	(3)	2
<input type="checkbox"/> C.1.4	(3)	3
<input type="checkbox"/> C.1.5	(3)	1

You can see the number of questions pulled from each exam in that standard.

STEP 3: (OPTIONAL) SETTING THE PERFORMANCE BANDS

Multiple exams are going to be brought into this report. The report will default to the bands that have been identified in the initial exam. This is why the users are given the option to modify the performance bands.

1. Click **Set Performance Bands**.
2. Click and drag the proficiency band to change the minimum required.
3. Click **Save Changes**.

Set Performance Bands

Performance Bands

Advanced

Proficient

Basic

Below Basic

Far Below Basic

STEP 4: UPDATE

1. Click **Update** to get your report.

Update

Classroom Standards Performance Report - Exams



PDF (All) PDF (Single) Excel (Single)

Available Classrooms

Exams

Standards

Previous

Teacher's name

Next

Add Exams

Add Standards

Update

Exam Summary

Exams	07-08 Trimester 2 ELA Benchmark G3, 07-08 Trimester 3 ELA Benchmark G3, 07-08 Trimester 1 ELA Benchmark G3
School Name	Brookside Elementary
Teacher Name	
Period	Period 1

Performance Bands

Advanced:	87.61 - 100%
Proficient:	73.71 - 87.6%
Basic:	58.41 - 73.7%
Below Basic:	35.31 - 58.4%
Far Below Basic:	0 - 35.3%

Set Performance Bands

Student Name	R.1.1 (3)	R.1.2 (3)	R.1.6 (3)	R.1.7 (3)	R.2.2 (3)	R.2.3 (3)	R.3.3 (3)	R.3.4 (3)	W.1.1 (3)	W.1.4 (3)	C.1.1 (3)	C.1.6 (3)	C.1.7 (3)	C.1.8 (3)	L.1.3 (3)
Total Items:	11	14	6	18	13	11	3	5	5	13	30	5	3	15	9
Total Points:	11	14	6	18	13	11	3	5	5	13	30	5	3	15	9
Student's names	90.91%	100%	100%	83.33%	100%	100%	66.67%	80%	100%	84.62%	90%	100%	100%	93.33%	88.89%
	100%	92.86%	83.33%	55.56%	76.92%	90.91%	100%	60%	20%	46.15%	100%	100%	66.67%	86.67%	55.56%
	100%	64.29%	50%	61.11%	53.85%	54.55%	33.33%	40%	20%	38.46%	83.33%	80%	100%	53.33%	100%
	100%	92.86%	66.67%	72.22%	46.15%	72.73%	0%	40%	60%	53.85%	80%	80%	33.33%	60%	88.89%
	33.33%	11.11%	20%	14.29%	30%	75%	0%	33.33%	50%	50%	55%	50%	0%	70%	85.71%